
Year 3 maths newsletter



Autumn

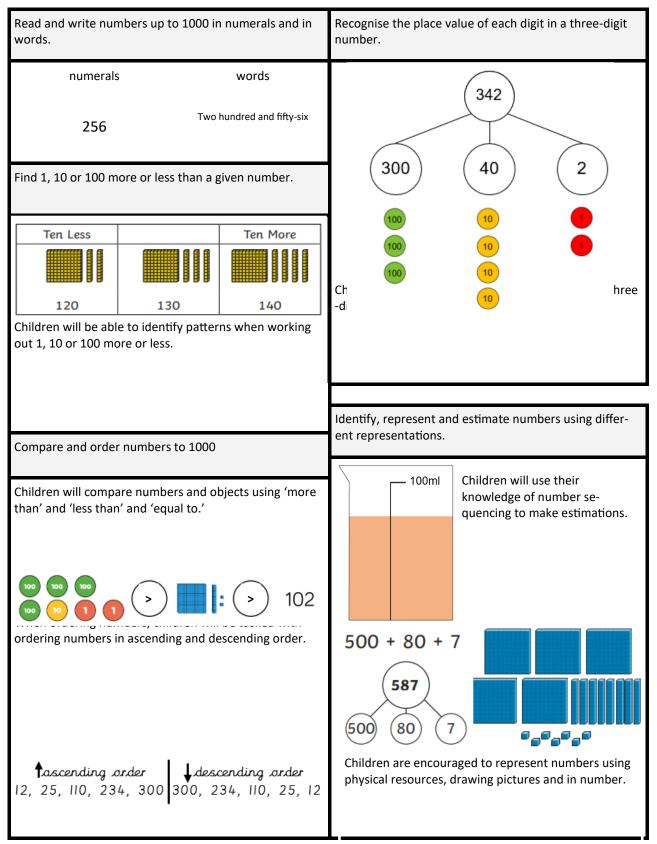
Welcome back to the new school year.

This half-term will be split into two maths topics, 'place value' and 'addition and subtraction.'

Any queries please email either: charlotte.rhodes@appletonacademy.co.uk stephanie.campbell@appletonacademy.co.uk 1

Number: place value

The value of each digit depending on its position within a number.



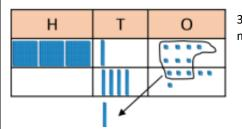
If you have any questions on how to support your child at home, please contact your child's teacher.

Number: addition and subtraction

Children will continue to develop their understanding of addition and subtraction and this year they will be introduced to formal written methods.

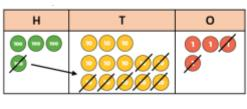
Concrete and pictorial methods

Children will first look at addition and subtraction visually. They will first use physical resources such as counters before moving on to drawing out the problem.



317 + 46 =? The hundreds, tens and ones have been drawn out. As there are more than 10, ones these have been regrouped/ exchanged into the 10s.

Similarly with subtraction, regrouping and exchanging is used visually to show the taking of a hundred and exchanging into 10 new tens.

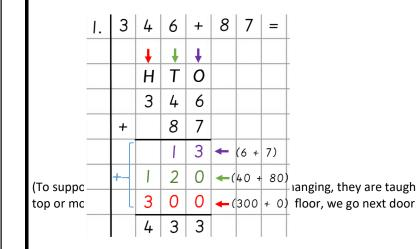


434—72 = ?

Formal methods.

The formal column method is introduced in Year 3 as the expanded method. This supports children in understanding the place value of each digit in the calculation.

Addition column method Subtraction column method



	١.	8	3	4	-	5	6	=	
			Ŧ	ŧ	ŧ				
			Н	Т	0				
			78	12 <u>3</u>	¹ 4				
		-		5	6				
		[8	~ (14 - 0 exch	5) with ange.	ι
h.		+		7	0		(120	- 50)	e ore on the
n r.			7	0	0		(700		
			7	7	8				

Vocabulary

The following vocabulary is used in the classroom to support learning. Please continue to support your child at home by using the same vocabulary.

Place value	Addition and subtraction
hundreds, tens, ones	add, altogether, sum, total
numeral	subtract, takeaway, difference
number	column
sequence	regroup/ exchange
stands for/ represents	estimate
ascending/ descending	inverse operation

Further support at home

To support your child at home, we encourage the use of the classroom vocabulary and the same methods/ strategies of calculation.

When working with your child at home, you can ask them the following question starters to further demonstrate their understanding.

How do you know... Can you estimate... What pattern do you notice? Can this be done in a different way? What other strategies can we use to work out? What does ... represent? Can you explain what would happen if... Which is your favourite method? Why? How can we check our answers are correct?

Times tables practise

Times Table Rock Stars is a fun and interactive way for your child to practise their times tables at home. Year 3 focuses on the 3s, 4s and 8s times tables. Please continue to practise and support your child with these at home.

https://ttrockstars.com/

If you have any questions on how to support your child at home or need any log in information, please contact your child's class teacher.